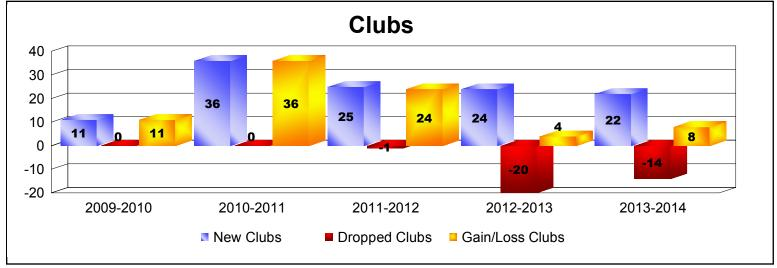
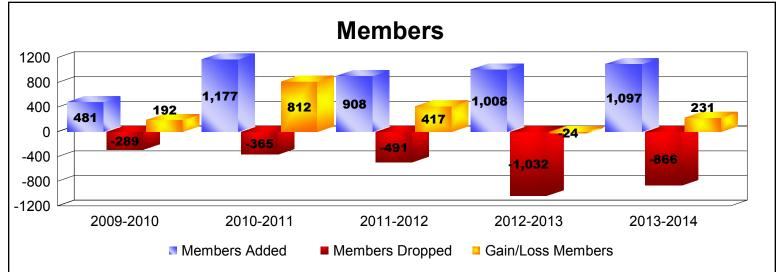
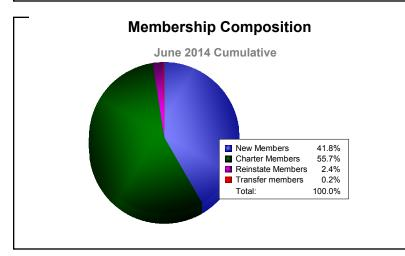
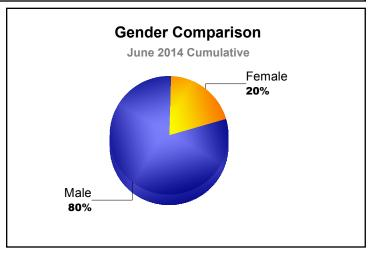
District 325B2 As of June 2014 Cumulative

Year	New Clubs	Dropped Clubs	Gain/ Loss Clubs	New Members	Charter Members	Reinstate Members	Transfer Members	Total Member Added	Total Members Dropped	Gain/ Loss Members
2009-2010	11	0	11	204	249	27	1	481	-289	192
2010-2011	36	0	36	315	835	26	1	1177	-365	812
2011-2012	25	-1	24	298	599	5	6	908	-491	417
2012-2013	24	-20	4	419	563	25	1	1008	-1032	-24
2013-2014	22	-14	8	458	611	26	2	1097	-866	231
Average	24	-7	17	339	571	22	2	934	-609	326









MBR0065 Page 1 of 1 9/2/2014 12:31:36PM